Cambridge University Press 978-1-108-40352-8 — English Pronunciation in Use Elementary Book with Answers and Downloadable Audio Jonathan Marks Excerpt <u>More Information</u>

How many letters, how many sounds? Spelling and pronunciation Α All sections with this symbol ( ) are on the recording. Listen to them while you read this page. A<sup>2</sup>a There are 26 letters in the English alphabet. A B C D E F G H I J K L M N O P O R S T U V W X Y Z A2b There are five vowel letters. A E I O U (A2c) And there are 21 consonant letters. B C D F G H J K L M N P Q R S T V W X Y Z A2d But there are more than 40 vowel and consonant sounds in English. In some words, the number of letters is the same as the number of sounds. best 4 letters, 4 sounds b e S t 2 4 3 1 dentist 7 letters, 7 sounds d e n t i S t 1 2 3 4 5 6 7 В But sometimes the number of sounds is different from the number of letters. A3a) In green, ee is one sound, and in happy, pp is one sound. 5 letters, 4 sounds green g r e e n h а р р y 2 1 4 1 2 4 3 3 A3b In bread, ea is one sound. d b r e а 5 letters, 4 sounds bread 2 1 3 4 (A3c) In some words there are silent letters (letters with no sound). In listen, t is silent. 6 letters, 5 sounds. listen i S t L e n 2 3 4 5 1 A3d In some words, one letter is two sounds. The x in six is two sounds like k + s. 3 letters, 4 sounds six i s х 1 2 3 4 C We sometimes write the same sound differently in different words. For example, the e in red sounds like the ea in bread. [44] Sometimes two words have the same pronunciation but different spellings. (See Section E8 Homophones.) know – no A: Do you know? B: No, I don't. A4b And sometimes two words have the same spelling but different pronunciations. read (infinitive and present tense) – read (past tense) A: Do you want to read the newspaper? B: No, thanks, I read it this morning. At Because there are more sounds than letters, we use symbols for pronunciation. /best/ best /griin/ green /'hæpi/ happy /'kpfi/ coffee /'lɪsən/ listen /'dentist/ dentist /siks/ six /spks/ socks /bred/ bread /nəu/ no / $\theta$ rit/ three /nəʊ/ know /red/ red /riid/ read (infinitive and present tense) /red/ read (past tense) The symbol <sup>1</sup> (look at the beginning of the symbols for *dentist*, *happy*, *coffee*, *listen*) comes before stressed syllables (see Section B Syllables and words).

Cambridge University Press 978-1-108-40352-8 — English Pronunciation in Use Elementary Book with Answers and Downloadable Audio Jonathan Marks Excerpt <u>More Information</u>

Section A Sounds and spelling

# Exercises

**1.1** Write the number of letters and the number of sounds in these words.

	letters	sounds
green	5	4
1 all		
2 back		
3 could		
4 knee		
5 sixty		
6 thing		
7 who		
8 address		

- (A5) Check with the Key (on page 138). Then listen and repeat.
- **1.2** Some pronunciation symbols are easy. Write these words in their normal spelling.

E	xample /best/	est		
1	/bɪg/	2 /dres/	3 /frend/	4 /gīv/
5	/help/	6 /nekst/	7 /'veri/	8 /wel/

- (A) Check with the Key. Then listen and repeat.
- **1.3** All five words in each group have the same vowel letter a, e, i, o or u but one has a different vowel sound. Circle the word with the different vowel sound in each group.
  - EXAMPLE

on	top	stop	one	gone
1 give	time	sit	think	rich
2 apple	bad	wash	catch	bank
3 much	bus	sun	push	up
4 many	maths	man	hat	flat

- A7 Check with the Key. Then listen and repeat.
- **1.4** Write words that **rhyme** (the end part of the word sounds the same).

	ATTIVIT LL	
	red	b <u>e d</u>
1	key	tr
2	blue	sh
3	not	w
4	one	r
5	date	w
6	lie	W
7	SO	sh
8	beer	n



(A8) Check with the Key. Then listen and repeat.

В

С

D

Cambridge University Press 978-1-108-40352-8 - English Pronunciation in Use Elementary Book with Answers and Downloadable Audio Jonathan Marks Excerpt

# Pizza for dinner /ir/ and /r/

#### How to make the sound /i:/

(APa) • /ii/ is a long sound. Look at the diagram. Listen and then say the sound. Make your mouth wide, like a smile. Your tongue touches the sides of your teeth. Target sound: /ir/

Sound and spelling

- /ii/ is usually spelled ee or ea. Listen and say these words. see agree eat seat team
- Listen and say these other words with /ir/.
  - ie field piece
  - these metre secret evening equal Peter museum European Chinese e Japanese complete
  - ey key
  - kilo litre pizza police machine magazine i ski people eo
- Now listen and say these sentences. You will need to pause the recording to give yourself enough time to repeat.
  - 1 Can you see the sea?
  - 2 A piece of pizza, please.
  - 3 Peter's in the team.
  - 4 A kilo of peaches and a litre of cream.
  - 5 Please can you teach me to speak Portuguese?

#### How to make the sound /1/

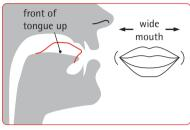
A10a • /I/ is a short sound. Look at the diagram. Listen and then say the sound. Make your mouth a bit less wide than for /it/. Your tongue is a bit further back in your mouth than for /iː/. Target sound: /ɪ/

Sound and spelling

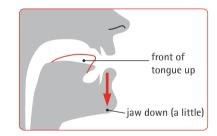
- 10 /1/ is usually spelled i. Listen and say these words. if listen miss dinner swim
  - Listen and say these other words with /I/. busy business building system
- A10d • Now listen and say these phrases.
  - 1 fifty-six
  - 2 dinner in the kitchen
  - 3 a cinema ticket
  - 4 a picture of a building
  - 5 big business



- A10e Note: Eight letters of the alphabet have the sound /ir/. Listen and repeat. BCDEGPTV
- $^{410}$  Note: Units 2 to 10 focus on vowel sounds in stressed syllables (see Section B Syllables and words). Vowel sounds in unstressed syllables often have the weak vowel /ə/. Listen and repeat.
  - agree equal kitchen museum Peter picture pizza
  - Note: There is sometimes an /i/ sound at the end of a word in an unstressed syllable (see Section B Syllables and words), e.g. happy, coffee, busy. This sound is like /ir/ but shorter. Listen and repeat. happy coffee busy sixty
- 12
- English Pronunciation in Use (Elementary)







Cambridge University Press 978-1-108-40352-8 — English Pronunciation in Use Elementary Book with Answers and Downloadable Audio Jonathan Marks Excerpt <u>More Information</u>

Section A Sounds and spelling

What shall we do?

1,000,000

## Exercises

email

**2.1** Put these /iː/ words in the dialogues.

evening

1 A: What shall we do this \_\_\_\_\_?
B: Let's stay at home and watch \_\_\_\_\_.
2 A: Let me read that \_\_\_\_\_.
B: No - it's a \_\_\_\_\_secret \_\_\_!

secret

TV

Steve

3 A: You know my friend .....? B: Yes.

police

A: Well, he's got a new job. He's joined the .....!

Listen to check your answers. Check with the Key. Then listen and repeat.

**2.2** Find the /I/ words from these clues.

EXAMPLE A thousand thousand is a <u>million</u>.

- 1 You can use a \_\_\_\_\_\_ to go up and down in a building.
- 2 There are sixty seconds in a
- 3 A ..... is a book of words to help you with your English.
- 4 It's too warm in here open the
- 5 Would you like a ..... with your coffee?

- 8 Don't drop ..... put it in a bin!
- Listen to check your answers. Check with the Key. Then listen and repeat.
- 2.3 Circle all the /iː/ sounds and underline all the /i/ sounds.

b <u>i</u> g	busy	dinner	give	green	in	listen	meet	office	people	pizza	
please	e rep	eat si	x tea	three							

- A13 Listen to check your answers. Check with the Key. Then listen and repeat.
- **2.4** Match the beginnings and endings of the sentences.
  - EXAMPLE Let's have pizza <u>for dinner</u>.
  - 1 We're always busy
  - 2 Would you like tea ......3 Give me that big .......
  - 4 There were only three
  - 5 Listen and .....
  - 6 Let's meet at
- A14 Check with the Key. Then listen and repeat.
- **2.5** Listen and circle the word you hear. Check with the Key. If any of these are difficult for you, go to Section E3 *Sound pairs* for further practice.
- ( $\Rightarrow$  sound pair 1) ( $\Rightarrow$  sound pair 1)
  - 2 knee / near ( $\Rightarrow$  sound pair 2) 3 litter / latter ( $\Rightarrow$  sound pair 3)
    - 3 *litter / letter*  $(\Rightarrow$  sound pair 3)

English Pronunciation in Use (Elementary)

a repeat.

c six o'clock.

d in the office.

e or coffee?

g for dinner.

**b** people in the museum.

f green book, please.

Cambridge University Press 978-1-108-40352-8 — English Pronunciation in Use Elementary Book with Answers and Downloadable Audio Jonathan Marks Excerpt

J	A spoonful of sugar /uː/ and /ʊ/	
A A16a	<ul> <li>How to make the sound /uː/</li> <li>/uː/ is a long sound. Look at the diagram. Listen and then say the sound. Make your lips into a tunnel shape. Your tongue is a long way back in your mouth. Target sound: /uː/</li> </ul>	back of tongue up
В	Sound and spelling	
A16b	• /uː/ is often spelled oo, ou, oe, u, ue or ew. Listen and say these words.	
	too group shoe blue	.1 / / T* . 1 .1
A160	• When the spelling is <b>u</b> or <b>ew</b> , there is often a /j/ sound befor words.	e the /uː/. Listen and say the
A16d	<ul> <li>music new</li> <li>There are also other spellings of /uː/. Listen and say these ot</li> </ul>	her words with /u/
4P	two fruit juice	ner words with /u./.
A16e	• Now listen and say these phrases.	
•	1 me too 2 work in groups 3 new shoes 4 red and blue 5 listen to the music 6 forty-two 7 fruit juice	
	Note: /ju:/ is the name of the letter U in the alphabet.	
A17a	<ul> <li>How to make the sound /u/</li> <li>/u/ is a short sound. Look at the diagram. Listen and then say the sound. Your tongue is not so far back as for /u!/. Target sound: /u/</li> </ul>	back of tongue up (a lit) lips for
	Sound and spelling	(a little
A176	• /u/ is often spelled <b>u</b> , <b>oo</b> or <b>ou</b> . Listen and say these words.	
	full sugar book foot would	
A179	• Listen and say this other word with /ʊ/. woman	
A17d	<ul> <li>Now listen and say these phrases.</li> </ul>	
d b	<ul> <li>Now listen and say these phrases.</li> <li>1 My bag's full.</li> <li>2 Where's my book?</li> <li>3 my left foot</li> <li>4 a kilo of sugar</li> <li>5 Who's that woman?</li> </ul>	

English Pronunciation in Use (Elementary)

14

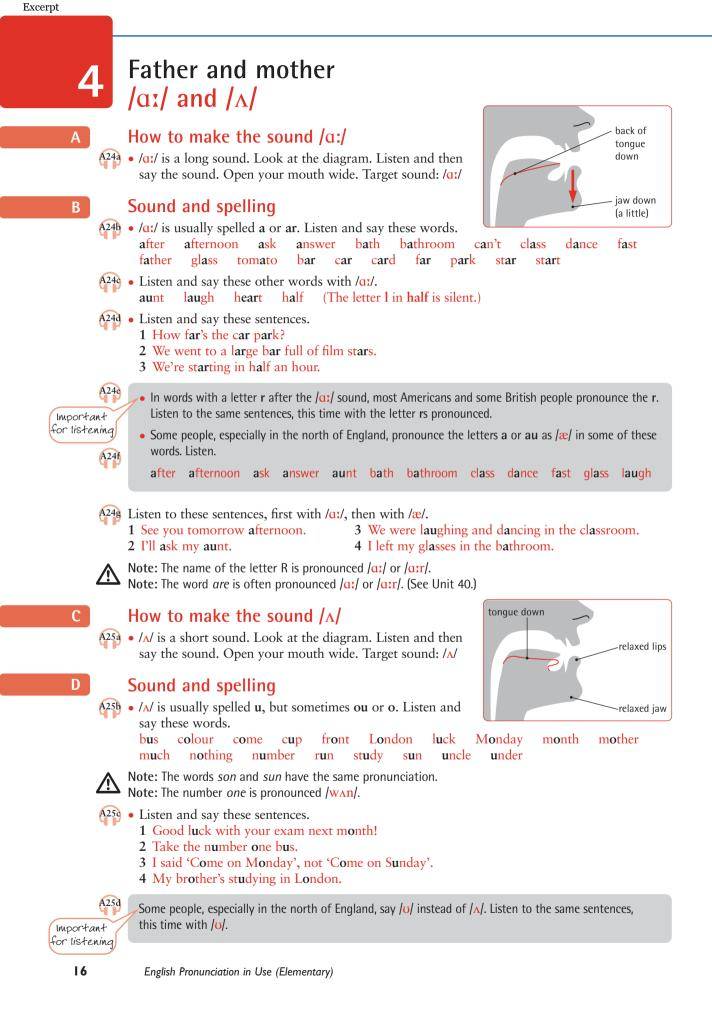
Cambridge University Press 978-1-108-40352-8 - English Pronunciation in Use Elementary Book with Answers and Downloadable Audio Jonathan Marks Excerpt More Information

Section A Sounds and spelling

## **Exercises**

- 3.1 Circle the words with /uː/. (There are nine.) (food) four June look school news room soup sugar town spoon Tuesday two A18 Listen to check your answers. Check with the Key. Then listen and repeat. 3.2 Put the /uː/ words from Exercise 3.1 in the sentences. 1 Do you like fast \_\_\_\_\_ food ? 2 Are you coming to .....? 3 It's ..... the second of ..... 4 Let's watch the ...... THE 5 is over there. 6 Here's a ..... for your ..... Listen to check your answers. Check with the Key. Then listen and repeat. A19 3.3 Circle the words with  $|\upsilon|$ . (There are six.) book cookery cough could good looking lunch soon sugar thought through A20 Listen to check your answers. Check with the Key. Then listen and repeat. 3.4 Put the  $|\upsilon|$  words from Exercise 3.3 in the sentences. 1 Do you take .....? 2 \_\_\_\_\_ you help me? I'm \_\_\_\_\_ for a \_\_\_\_\_ cookery \_\_\_\_\_. Listen to check your answers. Check with the Key. Then listen and repeat. A21 3.5 Circle the words that have /ux/or /v/, then put them in the correct column. 1 Is it really true? 6 I'll be ready soon. 2 You're standing on my foot 7 Here's your ticket – don't lose it! 3 Are you a good cook? 8 Go through that door over there. 4 Where's my toothbrush? 9 My keys! Where did I put them? 5 Do you push or pull to open this door? /uː/ /ʊ/ foot true ..... A22 Listen to check your answers. Check with the Key. Then listen and repeat. 3.6 Listen and circle the word you hear. Check with the Key. If any of these are difficult for you, go to Section E3 Sound pairs for further practice. A23 1 pool / pull  $(\Rightarrow$  sound pair 4) 2 look / luck  $(\Rightarrow$  sound pair 5)
  - 3 soup / soap  $(\Rightarrow$  sound pair 6)

Cambridge University Press 978-1-108-40352-8 — English Pronunciation in Use Elementary Book with Answers and Downloadable Audio Jonathan Marks

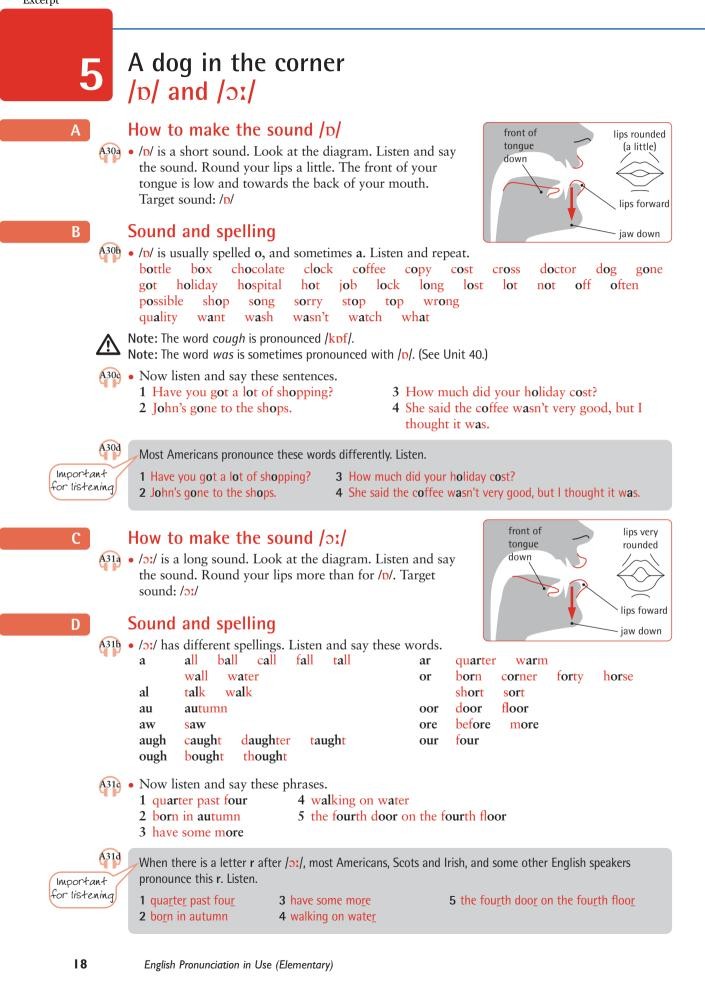


Cambridge University Press 978-1-108-40352-8 — English Pronunciation in Use Elementary Book with Answers and Downloadable Audio Jonathan Marks Excerpt <u>More Information</u>

Section A Sounds and spelling

	Exerc	ises								
4.1	Listen and	write the	words in	the corre	ct column.					
A26	artist	garden	March	part	square	talk	warm	watch		
	words with artist		words w	are	vowel so	unds				
4.2	Check with	the Key.		-	-					
<b>4.2</b> A27	Listen and									
1.	busines	s cour	<del>itry</del> fui	n hom	ie lots	money	mother	r push		
	words with	· · · · · · · · · · · · · · · · · · ·	busine	.55	<b>vowel so</b>	unds				
4.3	Complete t	he senten	ces with o	one /aː/ v	word and o	ne /ʌ/ wo	ord.			
	butter	carpet	dark	hard	husband	love	Prague	son	( a)	
	1 The 2 I'd 3 Their 4 I first m		to buy t 	hat	! hair		4-J			
A28	Listen to ch	neck your	answers.	Check wi	th the Key.	Then list	en again a	nd repeat.		
4.4	Listen and Section E3					ne Key. If	any of the	ese are diffi	cult for you	, go to
A29	1 heart / h 2 far / fou 3 cat /cut 4 look / lu 5 luck / lo 6 butter /	r uck ck	$(\Rightarrow \text{ soun} \\ (\Rightarrow \text{ soun} \\ $	d pair 8) d pair 9) d pair 5) d pair 10	) ) ))					

Cambridge University Press 978-1-108-40352-8 — English Pronunciation in Use Elementary Book with Answers and Downloadable Audio Jonathan Marks Excerpt



Cambridge University Press 978-1-108-40352-8 — English Pronunciation in Use Elementary Book with Answers and Downloadable Audio Jonathan Marks Excerpt <u>More Information</u>

Section A	Sounds	and spelling
-----------	--------	--------------

	Exercises								
5.1				:/ tīd/			5 /'sp 6 /wp		
A32	Listen to check yo	ur answers. Ch	eck with th	ne Key. Th	nen liste	n again an	d repe	at.	
5.2	Listen and comple	te the dialogue	es with the	se /ɒ/ wa	ords.				
A33	box chocol <del>what</del> what	ates clock	doctor	gone	got	holiday	on	stopped	
	<ol> <li>A: What B: I don't know</li> <li>A: B: A</li> <li>A: Where's the B: He's</li> <li>Check with the Kee</li> </ol>	v. The have you of		?			R		
5.3	Write the underlir	ed verbs in the	e nast tens	۹.				What	time is it?
	EXAMPLE We <u>buy</u> everythin 1 I <u>think</u> about y 2 We always <u>wal</u> 3 I <u>catch</u> the first 4 My daughter <u>t</u>	rou every day. <u>k</u> home from s bus in the mo	school. orning.	$  I \qquad \rightarrow I \qquad \qquad \qquad \qquad \qquad \qquad \rightarrow We a \qquad $	lways	about	you ev ho st bus	me from so in the more	chool.
A34	Check with the Ke	y. Then listen a	ind repeat.	11/2				ENTRY S	$\mathcal{Q}$
5.4	Write the names of (They all have /ɒ/ Example1bo	or /ɔː/.)	the pictur	e. 🚍	0				
	Check with the Ke				5		S		N
5.5	Listen and write t	he missing /ɒ/ a	and /ɔː/ wo	ords.		4 6			
A35	This is our kitche wine and some 	a	and pepper	r. There's	а				
	Check with the Ke	y. Then listen a	ind speak t	ogether	with the	e recording	-		
5.6	Listen and circle t Section E3 Sound			with the	Key. If a	any of thes	e are o	lifficult for	you, go to
A36	1 not / note 2 luck / lock 3 coat / caught	$(\Rightarrow \text{ sound } \text{I})$ $(\Rightarrow \text{ sound } \text{I})$ $(\Rightarrow \text{ sound } \text{I})$	pair 11) pair 10)		shot   s walk   i			ound pair ound pair	
					English	Pronunciatio	n in Use	(Elementary	)