




They're monkeys



Starter lesson



1 Listen and say. Language.



Song: Toby, Kim, Ricky too. Listen and sing.

Toby, Kim, Ricky too. Hello, friends. How are you?

Toby, Kim, Ricky too. Hello, friends. I'm fine, thank you.

- 🛟 Photocopiable 1, TRB. Colour and say.
- Photocopiable 2, TRB. Colour, cut and play.
- C Photocopiable 47, TRB. Make an envelope.

Language

orange, purple, grey bag

Lesson 1



1 Listen and say. Language.



Chant: Animal chant. Chant and do the actions.

Look over there.

What can you see?

A lion and a tiger

Looking at me.

Look over there. What can you see?

A tall giraffe Looking at me.

Lion, lion. Tiger, tiger. Giraffe, giraffe. Giraffe, giraffe.

- 3 Worksheet 1. Trace and colour
- Photocopiable 3, TRB. Cut, match and say.


Language

lion, tiger, giraffe











1 Listen and say. Language.



2 Song: Zoo song. Listen and sing.

We are going to the zoo today. Zoo today. Zoo today. We are going to the zoo today. Hip, hip, hip, hurray.

 Hear the monkeys, Ugg, ugg, ugg ...

Hear the elephants, Stamp, stamp, stamp ...

We are going to the zoo today.
Zoo today. Zoo today.
We are going to the zoo today.
Hip, hip, hip, hurray.



- **3** Worksheet 3. Trace the spiral shapes.
- Photocopiable 4, TRB. Colour, cut and play.


Language

snake, monkey, elephant













Sample unit









1 Point and say.

They're lions.



- Story 1: They're monkeys. READER
- 1 Toby, Kim and Ricky are at the zoo. Mum and Dad are at the zoo too. They can see lions, tigers, giraffes, snakes, elephants and monkeys.
- 2 Ricky points to the monkeys.
 - 'What are these?' asks Ricky.
 - 'They're monkeys,' says Toby. 'They're little.'
 - 'They're monkeys,' says Ricky. 'Little, little, little.'

Now Ricky is little too!

- 'Hello, monkeys,' he says.
- 'Ricky is a monkey!' says Toby.
- 3 Ricky points to the giraffes.
 - 'What are these?' asks Ricky.
 - 'They're giraffes,' says Kim. 'They're tall.'
 - 'They're giraffes,' says Ricky. 'Tall, tall, tall.'

Now Ricky is tall too!

- 'Hello, giraffes,' he says.
- 'Ricky is a giraffe!' says Kim.
- **3** Worksheet 5. Look and match. Then say.

Lesson 4



- 1 Act the story: They're monkeys. READER
- Game: Be lions.
- 3 Photocopiable 5, TRB. Cut and fold to make a fan.
- 4 Ricky points to the elephants.
 - 'What are these?' he asks.
 - 'They're elephants,' says Toby. 'They're big.'
 - 'They're elephants,' says Ricky. 'Big, big, big.'

Now Ricky is big too!

'Hello, elephants,' he says.

'Ricky is an elephant, says Toby.'

- 5 Ricky points to the snakes. 'What are these?' he asks.
 - 'They're snakes,' says Kim. 'They're long.'
 - 'They're snakes,' says Ricky. 'Long, long, long.'

Now Ricky is long too!

'Hello, snakes,' he says.

'Now Ricky is a snake!' says Kim.

6 Toby, Kim and Ricky are at home.

'What's your favourite animal?' asks Mum.

Kim puts her arms in the air. 'A giraffe,' says Kim.

Toby lies down. 'A snake,' says Toby.

Ricky is yellow and brown now.

'Roar!' says Ricky. *'A tiger!'* say Toby and Kim.

Ricky chases Toby and Kim. Everyone laughs.


Language

What are these? They're (snakes).





1 2 3



1 Count and say: 1, 2, 3. Draw the numbers in the air.



2 Chant: 1, 2, 3. Chant and do the actions.

1, 2, 31, 2, 3Jump with me.Hop with me.Jump, jump, jump.Hop, hop, hop.

1, 2, 31, 2, 3Clap with me.Stretch with me.Clap, clap, clap, clap.Stretch, stretch, stretch.

- **3** Worksheet 7. Stick. Count and trace the number. Then stick.
- Photocopiable 6, TRB. Trace, then write the number.

Language

numbers 1, 2, 3











Song: The snakes at the zoo. Listen and sing.

The lions at the zoo go Roar and roar. Roar and roar. Roar and roar. The lions at the zoo go Roar and roar Lions! Lions! Lions!

The snakes at the zoo go Wiggle and wiggle ...

The monkeys at the zoo jump

The tigers at the zoo go Claw and claw ...

The giraffes at the zoo go Stretch and stretch ...

- Sing and do the actions.
- Worksheet 9. Find and circle 4 differences.

Language

What are these? They're (snakes, elephants, lions, giraffes, tigers, monkeys).

Lesson 7

- Game: Guess the animal.
- Photocopiable 7, TRB. Make a lion mask.
- **3** Game: Lion game.

Language

It's (brown).

Up and down ...

The elephants at the zoo go
Wave and wave ...

The tigers at the zoo so



- **1** Game: Ricky says.
- 2 Game: Number sorting.
- Worksheet 11. Find and stick.
- Photocopiable 8, TRB. Draw and colour a picture of you at the zoo.

Language

What are these?

They're (snakes, elephants, lions, giraffes, tigers, monkeys).

numbers 1-3