



Judita Tóthová



1 Speaking & Communication

2 Speaking Activities

3 Suggestions for Teachers



1 Speaking & Communication



Speaking

is giving information without a need of a response.



Communication



is a verbal and non-verbal exchange of information that requires a response.



Why should we teach speaking skills in the classroom?



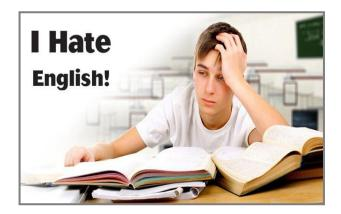
% of the workday is spent in

50%-80%





No Speaking = Fear of Speaking











2 Speaking Activities

A/ icebreakers

B/ drills or linguistically structured activities

C/ performance activities

D/ participation activities

E/ observation activities



ABCDE FGHIJ KLMNO PQRSTU VWXYZ

A/ Icebreakers

- A: Andy, have you seen my cat?
- B: Black one, with funny eyes?
- C: Can't say I remember.
- D: Don't tell me you've forgotten what it looks like?
- E: Every cat looks the same to me.
- F: Fortunately, I found one
- yesterday.
- G: Gee, that's great!





Celebrities earn too much money Friendship is the most important relationship in life



Taking selfies is a selfish act

Rules at school are strict



Sports that are played with a ball	Enjoyable things to do during a rainy weekend	Type of relatives	Ways of communicating with friends
Irregular verbs	Different clothes people wear	Different things you can buy at the supermarket	Different household chores
Different means of transportation	Type of fast food	Alcoholic drinks	Things you can do to stay healthy
Advantages of learning English	English nouns that are uncountable	Jobs in which you need to talk to people	Different activities tourists can do in Portugal
Objects that you see around you	Advantages of living in a big city	Fruits	Vegetables
Animals that you can keep in your house	Things that you can put in your pocket	Different things that kids love doing	Adjectives used to describe people
Different things you should do while driving a car	You don't have to do today	Different things you must do	Something people should do more often




Chain

B/ Drills- Structured Activities

Student 1: Where is the cat? Student 2: The cat is under the table.

Student 2: Where is the cat? Student 3: The cat is under the table.



Completion

Teacher: The cat is... Students: under the table. OR very tired. OR thinking about lunch.

Transformation

Teacher: The cat is under the table. NOT Students: The cat is not under the table. OR Teacher: The cat is under the table. QUESTION Students: Is the cat under the table?



C/ Performance Activities

Students' speech/ presentation





	Ideas for presentation	Good	Not good
1	Myis not important to the audience.		
2	My presentation has a clear		
3	I speak moreas usual.		
4	I can make as manyas I want.		
5	I writeinformation in the slides.		
6	I use the same language in writing and English.		
7	I usequestions in my presentation.		
8	I use pictures orin my slides.		
9	I read out thefrom the slide.		
10	I useto make my presentation interesting.		
Pea	arson		

words loudly speaking rhetorical parts detailed structure appearance charts examples

8.6 Speaking

Giving a presentation

I can give a presentation on a natural wonder.

In pairs, follow the instructions.

- Make a list of well-known natural wonders.
- Compare your list with another pair.
- In groups of four, discuss which of the places you have visited or would like to visit.

2 Look at the photo and describe it using the words in the box.

cave/cavern crystal minerals geologists underground

CD-3.30 MP3-127 You are going to listen to a presentation about the Giant Crystal Cave. How will the information below relate to the topic? Listen and check.

1 the year 2000

3 55 tons

2 half a million years

- 4 58 degrees Celsius5 10 minutes
- CD-3.30 MP3-127 Complete the SPEAKING FOCUS with the words in the box. Then listen again and check.

aware during free familiar realise wondered

SPEAKING FOCUS

Introducing the topic

Have you ever thought about/considered/ ______ how/why/what ... ? ______ my/this presentation, I plan to tell you about ... You may be wondering why I've chosen to talk

about ... today. Well, let me explain ...

ntroducing familiar information

Ne are (probably) all ³_____ with ...

fou may be ⁴_____ that ...

You may already know that ...

Perhaps you have heard of/about ...

ntroducing surprising information

Most people aren't aware/don't ⁵____

.. but, did you know that ... ?

'ou might not know that ...

inishing your presentation

DK, that's all from me. Thank you for listening. hope you found the presentation interesting.

f anyone has any questions, please feel •____ o ask now.



Complete the extracts from presentations with words and phrases from the SPEAKING FOCUS.

- 1 You may be _____ why I've chosen to talk about Ha Long Bay in Vietnam today. Well, let me explain.
- 2 You may already ______ that Komodo, an island in Indonesia, is home to the famous Komodo Dragon, the biggest lizard alive on the planet today.
- **3** Perhaps you have _____ of Table Mountain in South Africa. It rises high above the city of Cape Town.
- 4 We are probably all familiar with the Amazon River, in South America, but most people aren't ______ that it was chosen as one of the new Seven Wonders of the World in 2011.
- 5 Thanks for listening. If _____ has any questions, please feel free to ask now.

Which of these are good tips on giving presentations? Tick one sentence in each pair. Then compare with a partner.

- 1 a Speak with a clear voice at a natural speed.
 - **b** Speak quickly and quietly.
- 2 a Don't look at the audience.
- **b** Make eye contact with the audience.
- 3 a Ask the audience questions to keep them involved.b Don't ask the audience questions.
- 4 a Write a script and read out every word when you present.
 - **b** Have some notes with you but don't read them out.
- 5 a If you forget something, keep going. No one will notice.b If you forget something, say sorry and finish the presentation.
- 6 a When you finish, sit down as quickly as possible.
 - ${\bf b}\,$ When you finish, thank the audience and invite questions.

Prepare a presentation on a natural wonder. Follow these steps.

- 1 Select a natural wonder that interests you.
- 2 Do some research and plan your presentation.
- **3** Find some interesting photos to illustrate the presentation if possible.
- 4 Select useful language from the SPEAKING FOCUS.
- 5 Study and practise your presentation.
- 6 Give your presentation to the class. Follow the advice in Exercise 6.

117








Class reporting









Book reporting activities

- Pretend you are a talk show host and interview the main character
- In the story with other students or using puppets
 In the story with other students or using puppets
- discuss one particular episode in the story that you remember most clearly
- describe in detail three characters from the story



D/ Participation Activities

Group Work



≻buzz group

➤think-pair-share

➤ snowballing

≽jigsaw

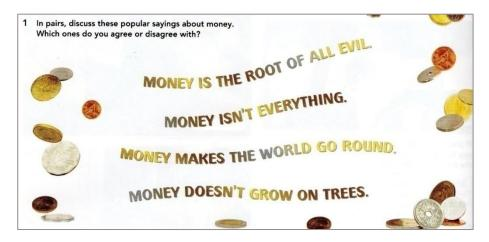


Interesting facts about Australia		
Short history First people came to Australia from Indonesia and they travelled on boats. It was about 40,000 years ago and they are called the Aborigines. In 1770 British Captain James Cook came to New South Wales and Australia became a British colony. The British started to send English criminals there and they made it a British prison colony. In 1901 Australia became a free nation but (zůstala) a part of British Commonwealth.	Australian Aboriginal Flag is one of the official flags. There are three colours. The black represents the Aboriginal people, the red – the earth and the yellow represents the sun. Australian National Flag It is a blue with the Union Jack (- the British flag). The Union Jack represents the link with Britain. The star has got seven points. 6 points represent the 6 States and one point represents the Territories. The small stars show the Southern Cross which can be seen in the sky in the southern hemisphere (polokoule)	
Uluru is Australia's most famous rock and it is also called Eyers Rock. It is about 600 million years old and it was once at the bottom of the sea. It is one of the largest monoliths in the world and it is made of sandstone (pískovec). You can climb to the top of the rock and have a wonderful view of the outback (Australské vnitrozemí). On top of the rock there are valleys, caves (jeskyně) and strange shapes. It was a sacred (svaté) place for the Aboriginal people.	Great Barrier Reef is the world's largest coral reef system (systém korálových útesů). You can see it from the space and i is over 2,000 km long and it has go more than 900 islands. There are many different types of corals, fish and other sea animals.	



Discussion







Prompt cards

School uniforms look smart.

School uniforms are too expensive.

School uniforms make all children look the same.

Children need an opportunity to express themselves.

Children do not have to worry about fashion and competition.



Roleplay

SPEAKING FOCUS

Asking for advice

Can you do me a (big) favour? Can you give me some advice? Do you think I need ...? What do you think I should ...?

Giving advice

- The first thing you should do is ... If I were you, I'd/I wouldn't ... I (don't) think you should ... You (don't) need to ... You (really) ought to ... You must/mustn't ... The best thing would be to ... It's a good idea to ... Why don't you ...? Accepting advice Good idea! Good thinking! That's really helpful.
- Oh, I didn't think of that!



7 In pairs, do a roleplay. Use the SPEAKING FOCUS to help you.

Student A: You're from England. You're going to travel to Student B's country by bus. You've never been on a long bus journey before. Ask Student B for advice about what to wear, what to take for the journey and what kind of presents to take for the family.

Student B: Student A is visiting you from England. He/She is going to travel to your country by bus. Give him/her some advice about what to wear, what to take for the journey and what kind of presents to bring for your family.

A: Hí, Alída. Can you do me a bíg favour? I need your help.B: Yes, sure. What's the problem?

A: well, you know I'm travelling to your country by bus.



Simulations







Interview

Waitress needed at American Pie Restaurant


Hours: Monday - Friday 4pm - 10pm

Location:

Requirements: Must be friendly and hardworking. A good knowledge of English is a must! Our restaurant serves everything American style and many of our clients are foreigners. A basic understanding of American food and culture is required and will be assessed at the time of interview. Must be able to lift loads of up to 15kg. Experience is a plus.

Salary: 8 dollars per hour - plus tips



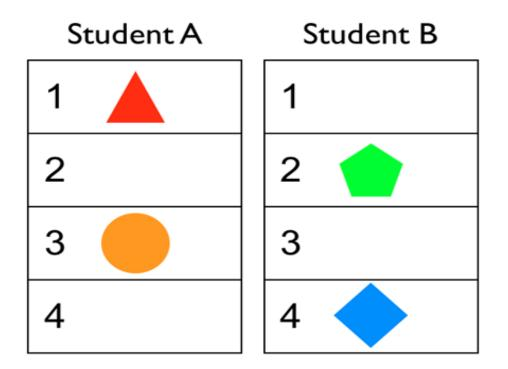




You are Angelina Jolie. Study "your" biography to answer the questions of the press about "your" life and work.

Name: Angelina Jolie Voight – Jolie means "pretty" in French Nicknames: Angie, Ange, AJ Zodiac sign: Gemini **Movies:** the most popular are-Lara Croft:Tomb Raider, Ms.&Mrs. Smith, Changeling **Awards:** 2 Oscars-Best Actress-Changeling, Best Supporting Actress-Girl Interrupted, 3 Golden Globes, Humanitarian Award 2014 **Spouses:** Johnny Lee Miller (divorced), Billy Bob Thornton(divorced), Brad Pitt (separated)-6 children together(3adopted) **Tattoos:** Japanese sign for death, Indian symbols, a dragon, a large black cross... **Charity**: Goodwill Ambassador, her experiences in the book "Notes from My Travels"-profit goes for charity **Likes:** television series- King of the Hill, Game Show Network, Animal Planet

Information Gap






Resource 34 Shopping for clothes Focus review 7, Speaking Part 2 – Student A	MAKING
 A: Can I¹ you? B: Yes, I'm looking for a cotton top in black. Have you got something like this? A: Of course, here are all our tops. What ³ do you need? B: I'm a size 10. A: Here it is. Would you like to ⁵ it on? B: Sure. Where are the changing rooms? 	CONNECTIONS
 A: Over there. () So, how is it? ⁷ it fit? B: It's great. How much is it? A: £10.50. B: I'll take it. A: How ¹⁰ you like to pay? B: By credit card. And if there's something wrong with it, can I return it? A: Yes. I'm afraid we can't give you a ¹² but we can exchange it for something else. But you must keep the receipt. B: Of course. Thank you. Goodbye. 	Part 2 – Student B A: Can I help you? B: Yes, I'm ² for a cotton top in black. Have you got something like this? A: Of course, here are all our tops. What size do you need? B: I ⁴ a size 10. A: Here it is. Would you like to try it on? B: Sure. Where are the ⁶ rooms? A: Over there. () So, how is it? Does it fit? B: It's great. How ⁸ is it? A: f10.50. B: I'll ⁹ it.
	 A: How would you like to pay? B: By credit card. And if there's something wrong with it, can I¹¹it? A: Yes. I'm afraid we can't give you a refund but we can exchange it for something else. But you must keep the receipt. B: Of course. Thank you. Goodbye.

1


Pearson

Find the Differences





X	Y	
guitar	piano	
Micky Mouse	Donald Duck	



×	у	
cat	fish	
credit card	driving licence	







Story completion

One day when I was walking home from my best friend's house, a car stopped beside me...



















String things together



What happens next?







Sequencing













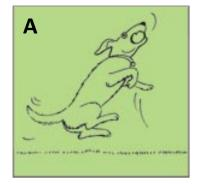


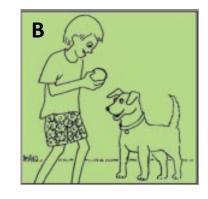


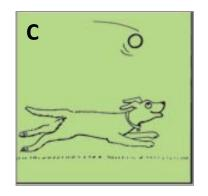


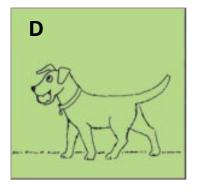


Sequencing






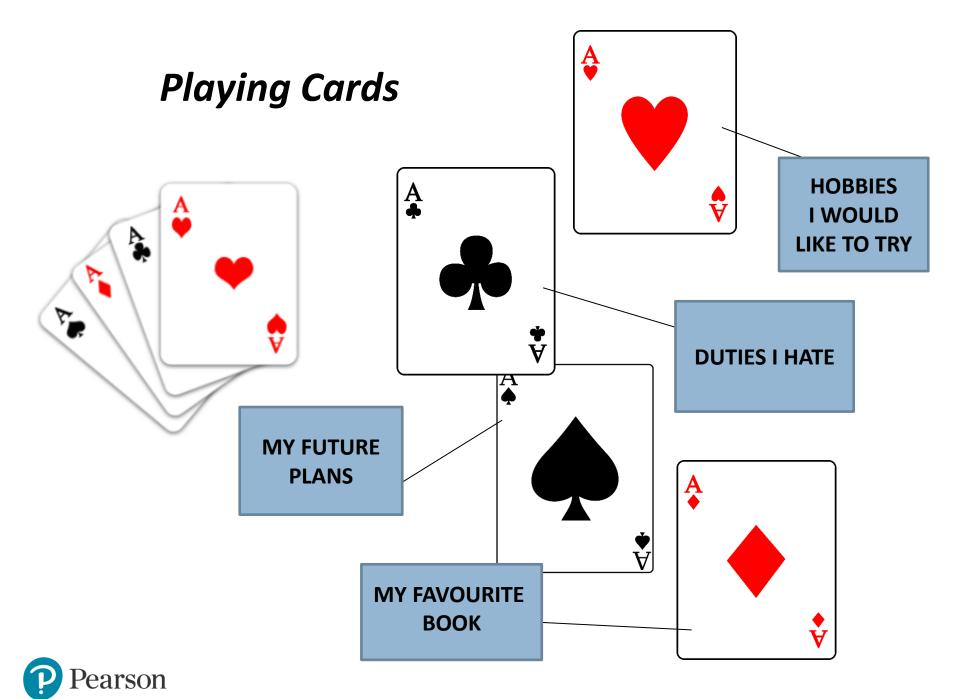








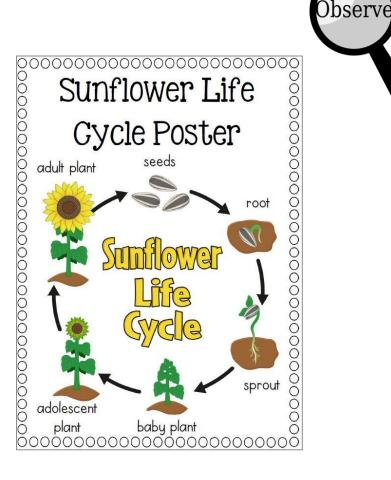




E/ Observation Activities









4/ Suggestions for Teachers

- provide maximum opportunity to students to speak
- try to involve each student in every speaking activity
- reduce teacher speaking time in class
- step back and observe students
- do not correct students' mistakes too often
- give positive comments on students' responses








judita.tothova@venturesbooks.com



+421 911 710 737

http://product.pearsonelt.com/focus



www.teachingenglish.org.uk/article/motivating-speaking-activities-lower-levels

https://www.slideshare.net/fatimagul102/lesson-plan-for-speaking-skills

http://busyteacher.org/classroom_activities-speaking-worksheets/

