


Empowers every child to reach their potential their potential and shine!

Ventures Books



- Representation of Pearson in CZ and SK
- Distribution of ELT materials (all publishing houses)
- Methodological and technical support
- Exclusive representation of Regipio educational games

https://shop.venturesbooks.cz/
https://shop.venturesbooks.sk/




Methodological Support



- Seminars, webinars
- Teaching tips
- Students' tips
- Free samples
- Sample lessons at schools
- ELT consulting
- Teacher's sets for free



Distribution



- Loyalty program for schools
- Reservation of books
- Purchase with a bonus (May-September)
- Individual price offers

https://shop.venturesbooks.cz/
https://shop.venturesbooks.sk/






Empowers every child to reach their potential their potential and shine!




What is Rise and Shine?

- semi-intensive primary course
- 2-5 sessions per week
- young learners aged 6-12
- 6 units + Welcome, Goodbye and Celebrations Unit
- supports inclusive classrooms







CEFR: <A1 | GSE 10-17




CEFR: A1 | GSE 22-30




CEFR: <A1/A1 | GSE 10-22




CEFR: A1/A2 | GSE 26-35



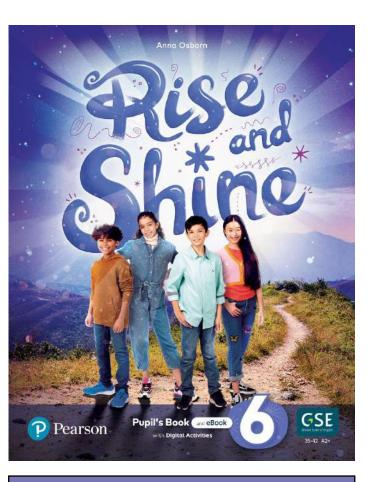
CEFR: <A1/A1 | GSE 10-22



CEFR: A2 | GSE 31-39




CEFR: <A1/A1 | GSE 15-26



CEFR: A2+ | GSE 35-42

3 entry points




- optional
- no reading or writing



 gentle introduction to reading and writing from Unit 4



 introduction to reading and writing from the beginning





Environment which grows together with learners



Environment which grows together with learners





Animal habitats

Animals live in different habitats around the world. All animals need food and shelter. But some habitats are dangerous for animals. How do they survive?



Arctic habitats

The Arctic has a cold and windy climate, with a lot of snow and ice. Polar bears can live there because they have thick fur to keep them warm. You can't see polar bears because they're white, like the snow. This is how they stay safe. There are no trees or plants in the Arctic, but polar bears eat fish. There are a lot of fish in the sea!



Grassland habitats

Grasslands in Africa have a hot climate. Cheetahs survive because they can run very fast to catch

animals to eat. They have spots on their fur, too, so that they're difficult to see in their habitat. When cheetahs need a shelter to sleep, they usually climb a tree.



A shelter in a tree

Animals in danger

But some animal habitats are changing. In the Arctic, the ice is getting smaller. This is a problem for animals like polar bears. In other places, people are cutting down trees in the forests and building houses where wild animals live. Wolves, deer, tigers and crocodites are coming into cities. They're looking for food and shelter. Many animals need our help to survive in the future.



What is unique about Rise and Shine?



- clear progress and accessible learning outcomes
- a sense of purpose
- supports inclusive and mixed ability classrooms
- development of future skills and global citizenship







Engaging and relatable content

beautiful visuals, real-world links

🖸 🛐 Look and match. Then circle the animals that live near you.










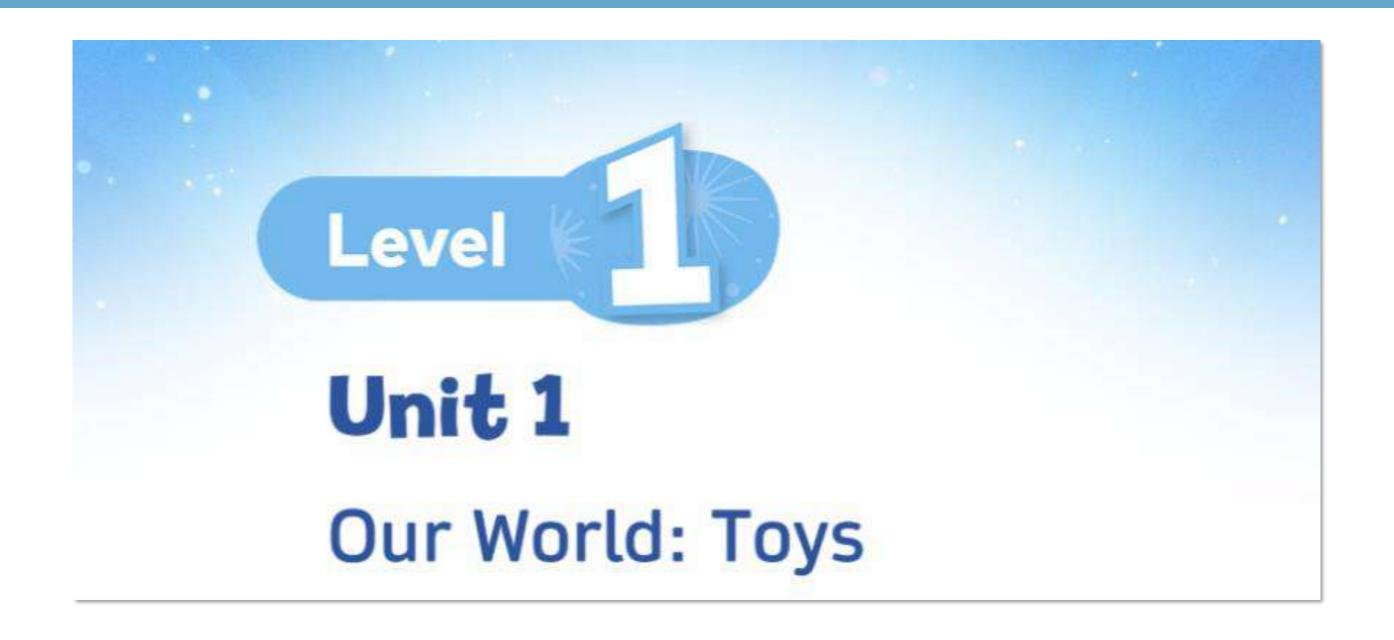








Our World video



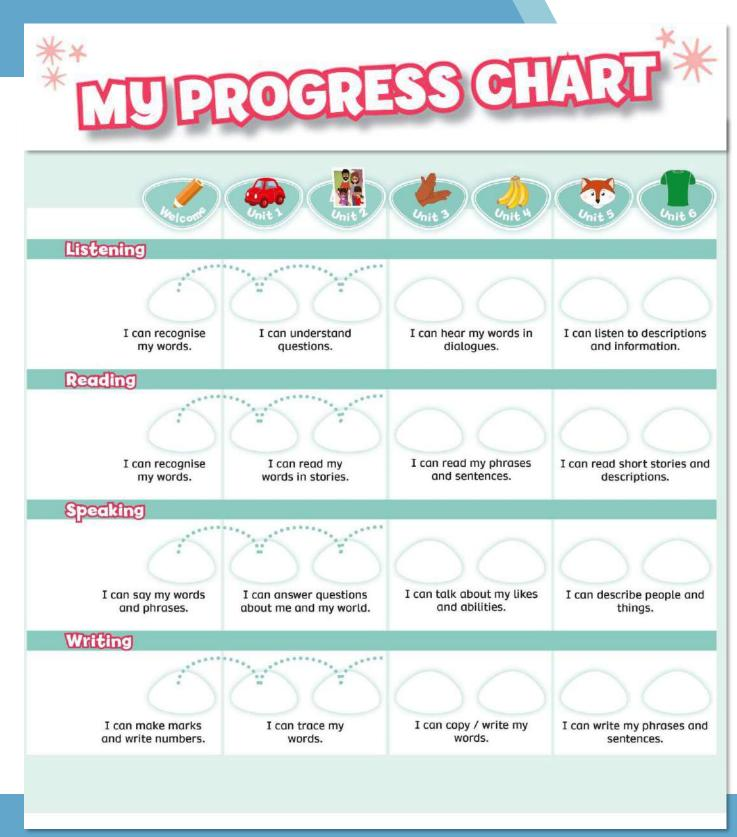


Clear progress and accessible learning outcomes

- measurable progress that learners can see
- syllabus built off the Global Scale of English
- I can shine activity encourages learners to think about their progress









A sense of purpose



- a step-by-step approach
- clear objectives
- final **unit project** that gives every learner their *Time to shine*





Inclusive and mixed ability classrooms

- helps all pupils to achieve their learning goals
- formative assessment
- **support for teachers** to help all learners achieve their learning goals recognising that this will look different for different learners
- comprehensive Assessment Pack diagnostic test as well as Adjust and Exceed versions of tests

Fast finishers

Pupils can draw a picture of their favourite outdoor

Pupils can draw a picture of their favourite outdoor

space and label the features, e.g. trees, flowers, bushes.



ACHIEVE The learner can ask a question *What's* this? And answer *It's a/an...*.

ADJUST The learner can attempt part of the question and answer.

EXCEED The learner can add additional information about the toy in their answers, e.g. *It's a red car*.



Development of future skills and global citizenship

- global citizenship syllabus aligned with the UN Sustainable Development Goals
- emphasis on cultural awareness
- empathy with local and global issues
- social-emotional skills development
- each unit stage links to a set of future skills



FUTURE SKILLS: critical and reflective thinking skills

Choose three vocabulary words and write in a numbered list on the board, e.g. 1 goose, 2 cow, 3 chicken. Tell pupils that these are the answers to some questions. However, we don't know what the questions are. In pairs, pupils work together to think of a question that can be answered by each one, e.g. Which animal is white and has got two legs? Which animal is behind the bush? Which animal is small and lays eggs? To scaffold the questions, write the prompt Which animal...? on the board.





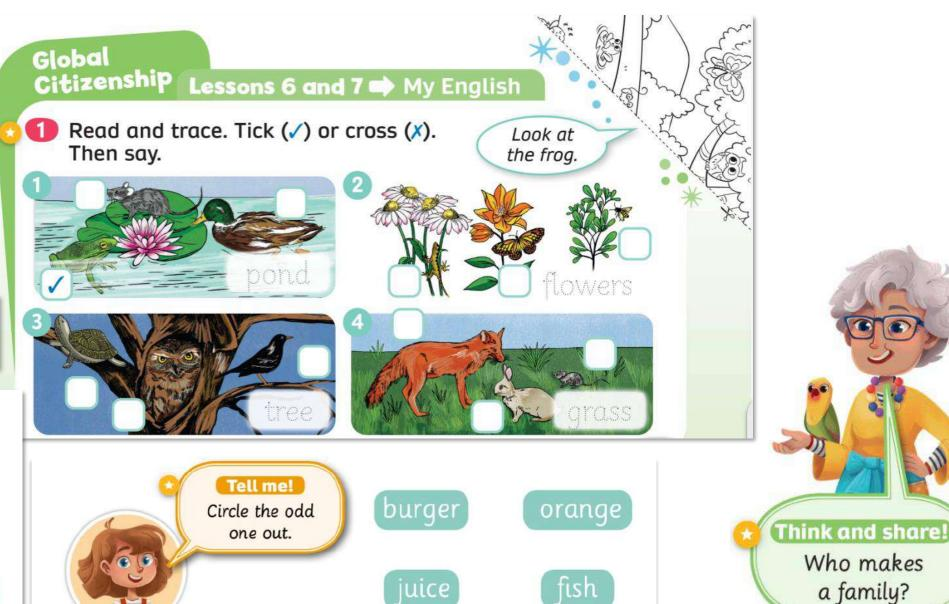
Development of future skills and global citizenship




Read and match.



- a I love my community. It's great!
- **b** There's a big fountain in my town square.
- c There are some benches.
- d People in my town are very friendly.





Who do you help in your family? Tell a friend.

Extra time?



Students' Components






- Pupil's Book with Online Practice
- Activity Book
- Busy Book



- Pupil's Book eBook
- Activity Book eBook
- Online homework
- Extra practice resources
- 360° online game

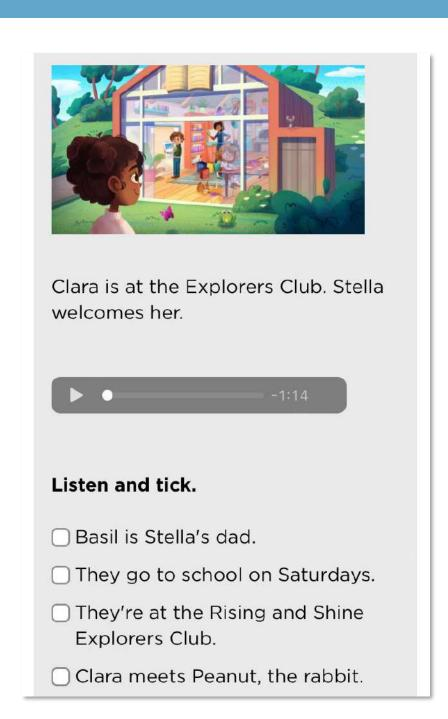



Students' Components: Pearson English Portal

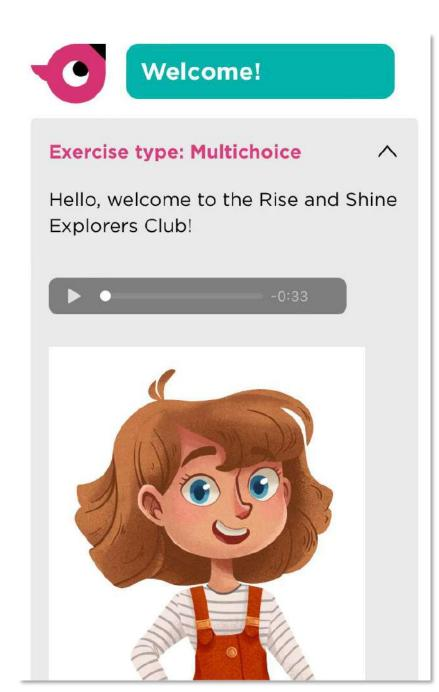




Students' Components: 360° Online Game











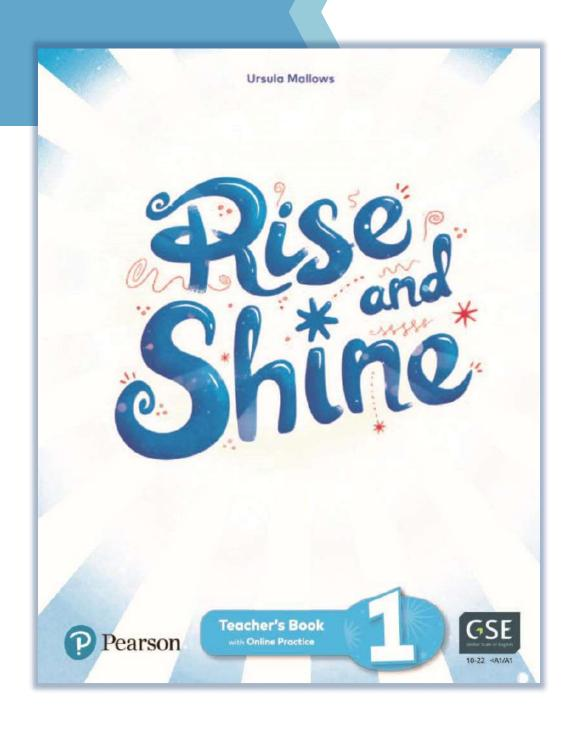
Teachers' Components



- Teacher's Book
- Flashcards
- Story cards
- Posters



- Presentation tool
- Assignable homework activities
- Pupil's Book eBook
- Class audio and video
- Assessment Pack with Test Generator
- Photocopiable Worksheets
- GSE Teacher mapping booklet

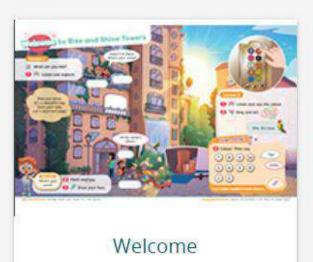




Teachers' Components: Presentation Tool



Units





1 Old toys, new toys

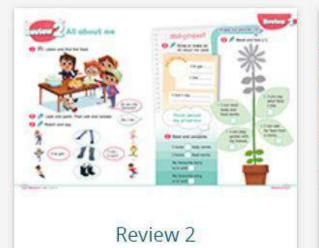



2 All kinds of families





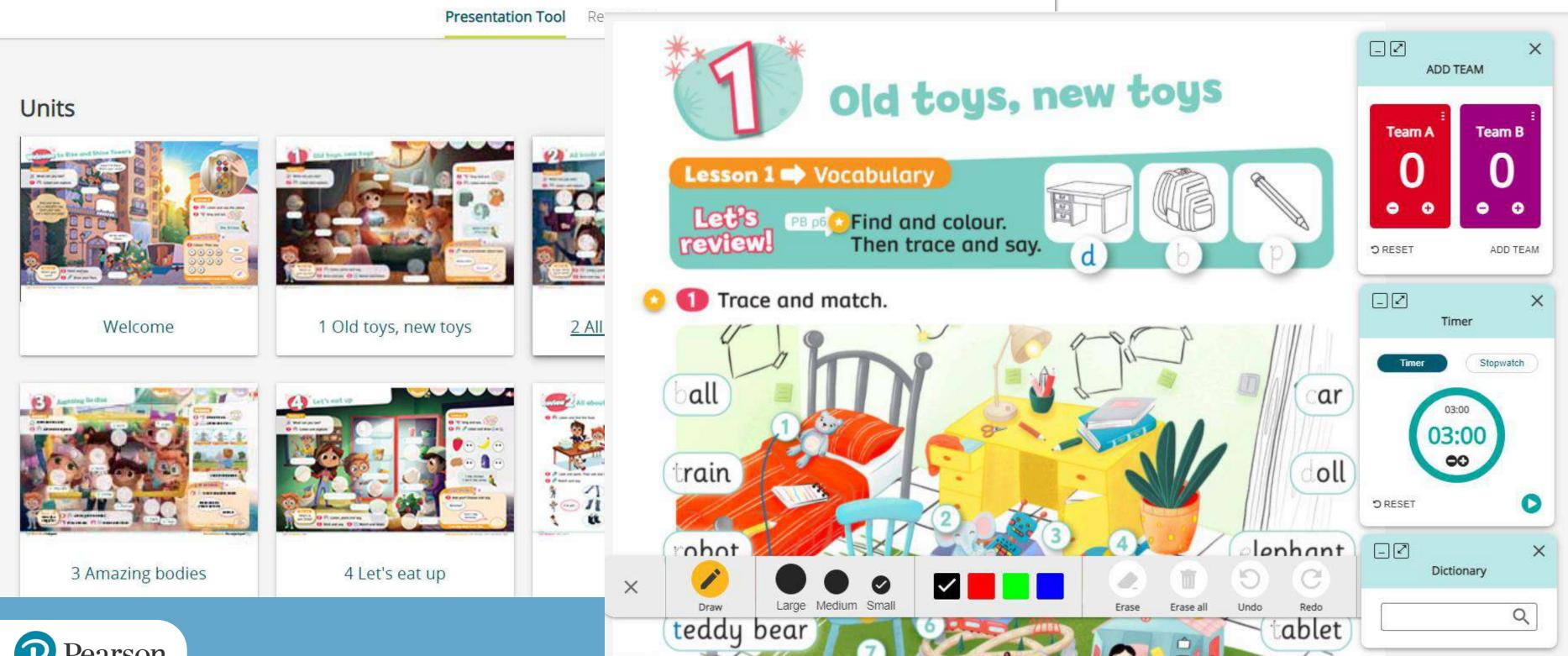






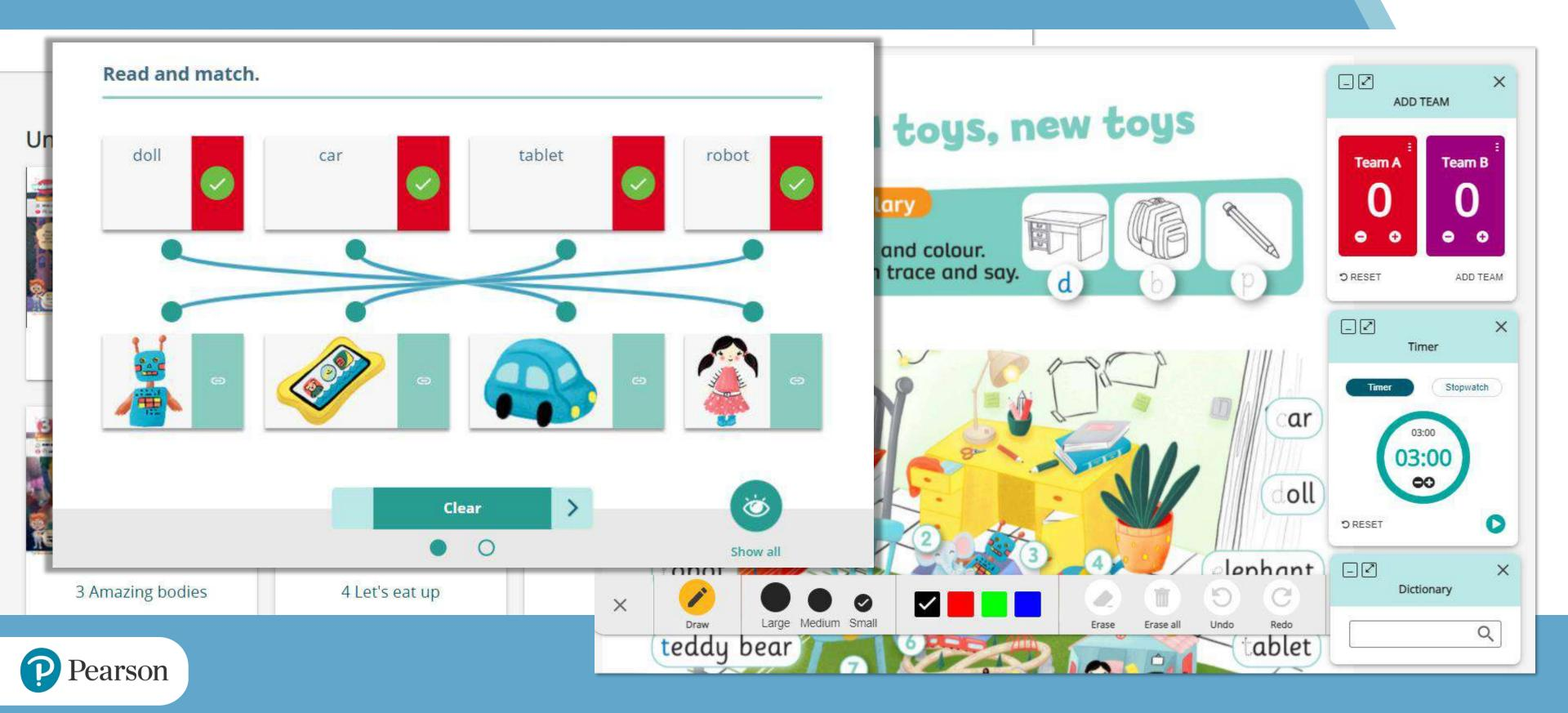


Teachers' Components: Presentation Tool

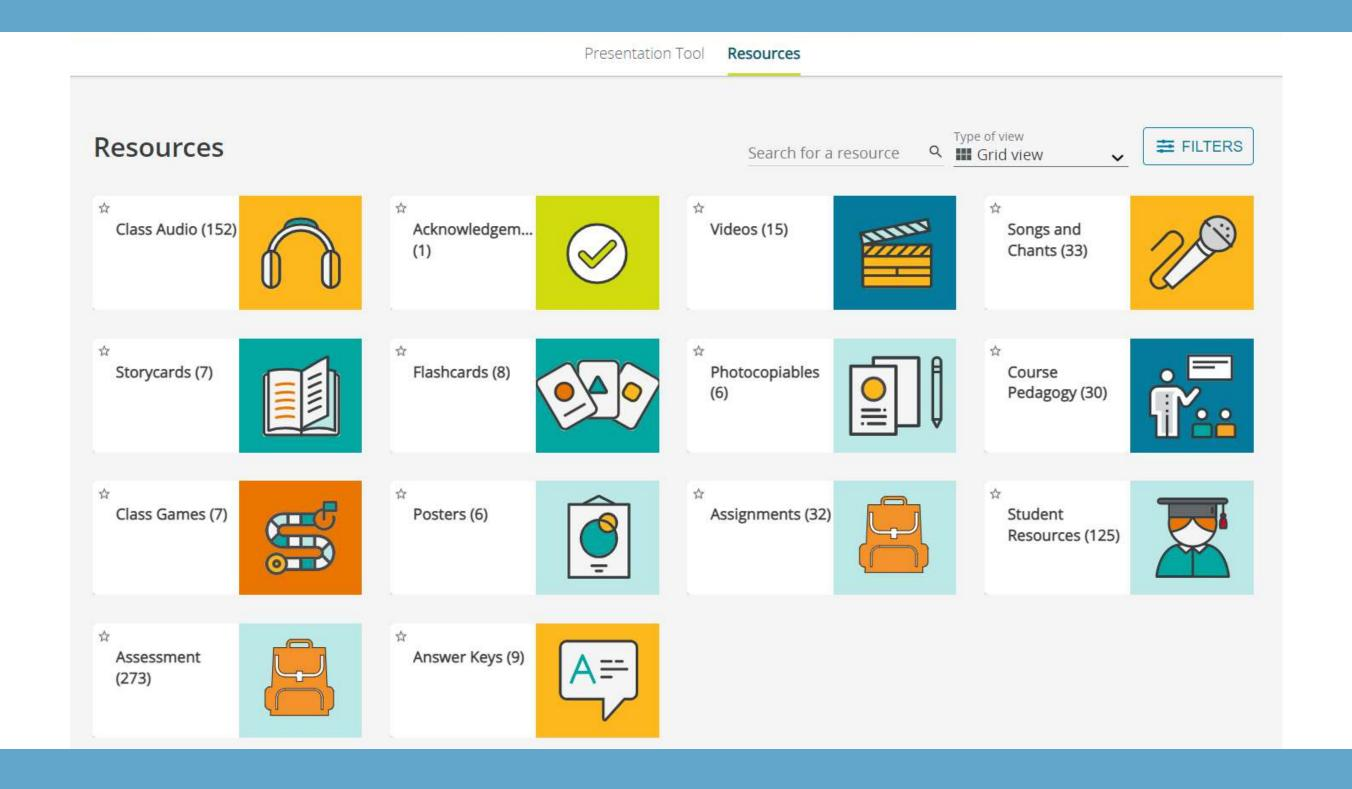




Teachers' Components: Presentation Tool

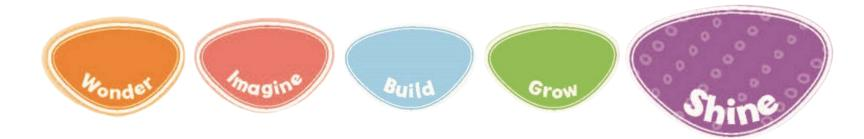


Teachers' Components: Resources





Unit walkthrough



- each unit follows five stages
- signposted by coloured stepping stones in the Pupil's Book

Wonder: sparking interest, setting out the quest for the unit

Imagine: imaginative stories and activities that encourage cognitive engagement

Build: meaningful language input and practice with the focus on building

communication skills and confidence

Grow: real-world content, global citizenship

Shine: a final unit project





Future skills helpers





Wonder: spark curiosity

- sets out topic and project goal
- **vocabulary** presented in the big picture
- **grammar** presented through a song
- critical and reflective thinking
- I can shine: formative assessment





Imagine: encourage cognitive engagement



- vocabulary review
- **story** and story animation
- I can shine:

 understanding and developing reading skills



Story animation





Build: communication skills and confidence

- vocabulary presented through story extension
- grammar presented in a chant
- problem-solving tasks to practice new language
- speaking practice
- I can shine: communication cards for freer speaking practice





Grow: open learners' eyes to the world around them



- global citizenship theme
- real-world listening activities
- vocabulary presented with photographs
- everyday English functional language practice
- real-world reading activity
- I can shine: production of the functional language



Shine: foster a sense of pride

- collaborative project tied to unit title
- differentiated steps
- review all key language from the unit
- speaking practice
- Time to shine: learners share their projects







In addition...

- MŠMT approval for Levels:
 - Starter 6 (CZ)
 - Starter 5 (SK)

- ŠVP
- CZ and SK dictionaries











Czech Republic

katerina.mysakova@venturesbooks.com vlasta.dohnalova@venturesbooks.com

www.venturesbooks.cz

Slovakia

judita.tothova@venturesbooks.com

www.venturesbooks.sk

360° Online Game demo





