

Listen, look and say.



2 Listen, find and say. 3 Play a game.

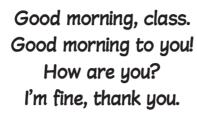
10 Unit 1 vocabulary (classroom objects)

M01_BE_SB_01GLB_0509_U01.indd 10 09/12/2013 11:05



Listen and sing. Then look at 1 and find.

The Classroom Song



What is it? It's a rubber. What is it? It's a ruler. What is it? It's a pencil. What is it? It's a crayon.

Now pick up your pen And open your book. Say the words And write with me. Let's start now. 1, 2, 3!


Chorus











Look at 5. Ask and answer.



What is it?

It's a chair.





What is it? Listen, number and say.

book

backpack pencil

song/vocabulary Unit 1 11

Story




12 Unit 1

M01_BE_SB_01GLB_0509_U01.indd 12 09/12/2013 11:06



8 Look at the story. Then circle.

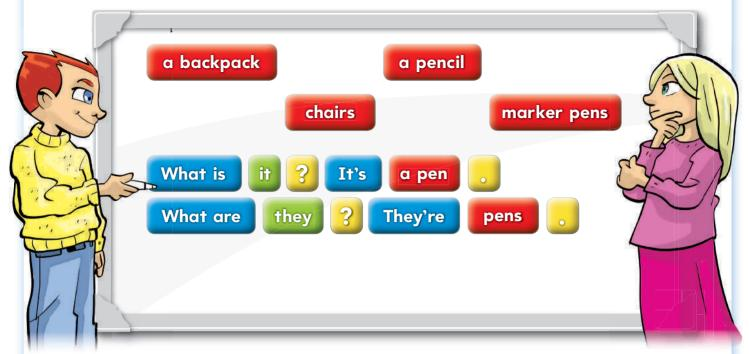




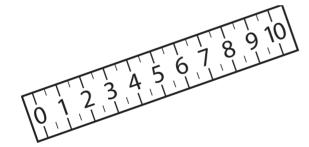
Language in Action



Listen. Help Tim and Jane make sentences.




Circle and colour. Then circle and draw.



1 What is it? / What are they? They're rulers. / It's a ruler. It's blue. / They're blue.



3 What is it? / What are they? They're books. / It's a book. It's yellow. / They're yellow.



2 What are they? / What is it? It's a desk. / They're desks. It's red. / They're red.

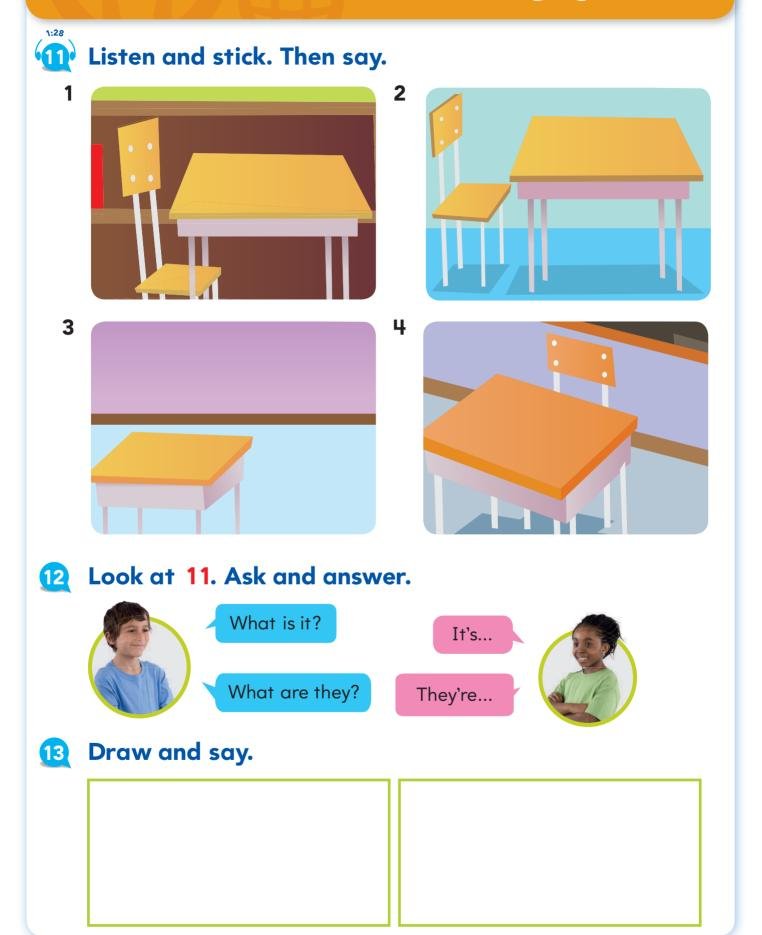


4 What is it? / What are they? They're rubbers. / It's a rubber. It's brown. / They're brown.

14 Unit 1 language practice (What is it? It's a pen.)

M01_BE_SB_01GLB_0509_U01.indd 14 09/12/2013 11:06

Language in Action



language practice (What are they? They're pencils.) Unit 1 15

M01_BE_SB_01GLB_0509_U01.indd 15 09/12/2013 11:06

Content Connection Maths



Look, listen and repeat.









1 pencil case

2 tablet

3 pencil sharpener

4 notebook



Count and write. Then listen and check.



09/12/2013 11:06 M01_BE_SB_01GLB_0509_U01.indd 16



Listen and match.







a







17 Do a class survey.

	Me	
pencils		
notebooks		

How many pencils have you got?

I've got seven pencils.

PROJECT

Make a My Pencil Case poster. Then present it to 18 the class.



I've got a blue pencil case. I've got...



content connection (school possessions) Unit 1 17

Values Be polite.




Listen and find the picture. Then listen and repeat.





Look and number. Then say.



18 Unit 1 values

M01_BE_SB_01GLB_0509_U01.indd 18 09/12/2013 11:06



Listen, look and repeat.

1 **a**

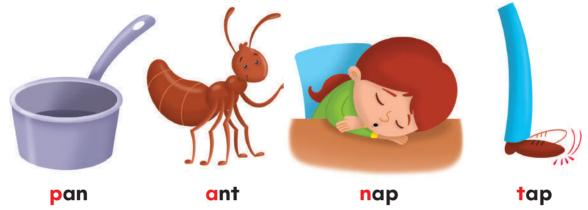
2 †

3 p

4 n



Listen and find. Then say.





Listen and blend the sounds.

1 a-n an **2** p-a-t pat

3 p-a-n-t pant

4 t-a-n tan

5 a-t at



Underline a, t, p and n. Then listen and chant.

Pat the ant Has got a tan. Pat the ant Takes a nap.



Review



Look and find the differences. Then listen and check.







Listen and play a game.

20 Unit 1 review


M01_BE_SB_01GLB_0509_U01.indd 20 09/12/2013 11:07

Review



Listen and circle.








Read and match.

- 1 What is it? It's a desk.
- 2 What are they? They're pencil sharpeners.
- 3 What is it? It's a marker pen.
- **4** What are they? They're crayons.







- name classroom objects.
- talk about the things I've got.
- be polite.

M01_BE_SB_01GLB_0509_U01.indd 21 09/12/2013 11:07